

TREX RAILING


What all the best decks are wearing

•••••


Introduction ————————————————————————————————————	
Comparison Chart —	14
Trex Signature® Railing	16
Product Options —	20
Trex Transcend® Railing —	26
Product Options —	—— 30
Trex Select® Railing —	36
Product Options —	38
Trex Decking & Railing Duos	— 40
Railing Enhancements	—— 42
Product SKUs	
Trex Post Components —	
Signature	
Transcend ————————————————————————————————————	
Trex® Outdoor Lighting™ —————	
Aluminum ADA Compliant Handrail —	
Aluminum Gates	
Warranties	—— 64
Tools —	—— 66


















.....

Three lines, ENDLESS POSSIBILITIES

With railing options for all tastes and budgets, it's never been easier to make the Trex® decision that's right for you. Let these pages guide you through the selection process, whether railing is a major design feature of your project or the means to meeting building codes.



FORGET SEASONAL UPKEEP

Our low-maintenance, high-performance railing needs no painting, sealing or staining.



ELIMINATE THE GUESSWORK

Pre-designed railing kits in our most popular looks keep things simple.



INNOVATE WITHOUT WASTE

All of our eco-friendly railing is made of a minimum of 40% recycled materials.



ENJOY PEACE OF MIND

Our code-compliant railing lines are backed by a 25-Year Limited Residential Warranty.





EFFORTLESS STYLE, EXCEPTIONAL STRENGTH



TIMELESS DESIGN YOU CAN TRUST-AND TAILOR







THE SIMPLE CHOICE FOR YOUR BACKYARD



RAILING CONSIDERATIONS

1

THINK ABOUT STYLE

Our railing lines provide a range of styles to suit any home.

Does yours lean traditional, modern or somewhere in between?

2

CHOOSE MATERIALS

The choice between an aluminum, composite and mixed materials look is a foundational design decision.



STAY WITHIN BUDGET

Determine what you're willing to spend and plan accordingly. We have an option for every wallet.



CONSIDER COMPLEXITY

Which will you prioritize for the project: more color and material options or an easier selection process?



ADD FEATURES & ENHANCEMENTS

Complete your outdoor area with cocktail railing, lighting, handrails, gates and more.

Classic White WT

> Bronze BZ

Charcoal Black BK

> Platinun PL (rods onl

OTHE

Stainless Steel SS (mesh infill)

> Glass (infill)





EFFORTLESS STYLE, EXCEPTIONAL STRENGTH

Imagine top-tier durability and the refined beauty of negative space. Our four contemporary Trex Signature options feature powder-coated aluminum rails that resist fading and corrosion, as well as unique infills to frame the view.







COMPOSI

Classic White WT

Charcoal Black BK

Gravel Pat

Rope Swin

Tree House TH


Vintage Lantern VL

ALUMINUM

Classic White WT

> Bronze BZ

Charcoal Black BK





..... RAILING


TIMELESS DESIGN YOU CAN TRUST-AND TAILOR

No other line offers the freedom to mix and match infill and rails like Trex Transcend. As strong and sturdy as its namesake decking, Transcend puts every color combination within reach. Get style-specific or eliminate the guesswork with pre-designed kits.





Classic White WT





THE SIMPLE CHOICE FOR YOUR BACKYARD

Why overthink what works? Crisp, safe and effective,
Trex Select railing streamlines the design process
by combining composite rails in Classic White and
round aluminum balusters in Charcoal Black.



ΔΙΙΜΙΝΙΙΜ

Charcoal Black BK







	ALUMINUM RAILING	ROD RAIL	MESH RAILING	GLASS RAILING					
		RAIL	KITS						
POSTS & RAILS	Aluminum ¹								
INFILLS	Square aluminum balusters OR Round aluminum balusters	Aluminum rods	Mesh panel	Glass panel ²					
AVAILABLE COLORS	3	3	2	2					
CURVABLE 3	•								
COCKTAIL RAIL ⁴			•						
COST	\$\$-\$\$\$								
STYLE	MODERN								

RAIL KITS	CUSTOM ROUTE				
Composite					
Square composite balusters OR Round aluminum balusters					
Composite: 3 Composite: 6 Aluminum: 1 Aluminum: 3					
\$\$-\$\$\$					
TRADITIONAL					

RAIL KIT					
Composite					
Round aluminum balusters					
1					
\$					
STANDARD					

¹Rails also compatible with composite Trex Post Components.

²To complete your rail section, visit glass.trex.com

³ See trex.com for more information on curving Trex Signature Railing.

⁴ A cocktail rail uses Trex Transcend or Select deck boards to turn your railing into an additional surface for drinks and more. All deck boards sold separately.



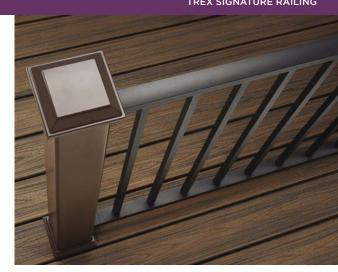
Look A: Aluminum Posts

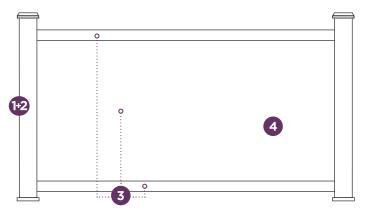
Keep it consistent with aluminum posts and rails, available in three powder-coated colors.



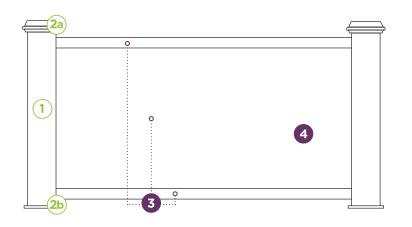
Look B: Composite Posts

Create a mixed materials look with Trex Post Components and aluminum rails. The addition of composite allows for even more color combinations.





- ALUMINUM POST + CAP & SKIRT
- RAIL KIT: TOP RAIL, **BOTTOM RAIL, INFILL**
- MESH OR GLASS INFILL PANEL



- POST SLEEVE
- POST SLEEVE CAP
- POST SLEEVE SKIRT
- RAIL KIT: TOP RAIL, BOTTOM RAIL, INFILL
- MESH OR GLASS INFILL PANEL

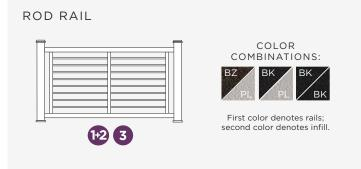
COLOR



SS

MESH RAILING

1+2 3 4







COLORS:

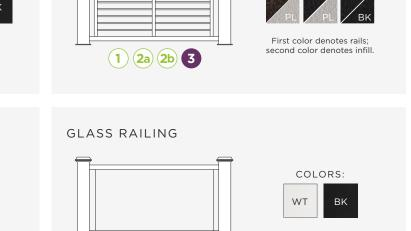
Mesh is 316 mill-finish

stainless steel.

SS

MESH RAILING

1 2a 2b 3 4



1 2a 2b 3 4

ROD RAIL

Product Options

LOOK A

Continue with Step 1+2 to pick your aluminum posts.

LOOK B

Jump to Steps 1, 2a and 2b on page 22 to pick your composite posts.

STEP 1+2: PICK AN ALUMINUM POST STYLE

ALUMINUM POST

Heights

37", 43"

53"

Use for a traditional aluminum post look.













ALUMINUM CROSSOVER POST

Applications

Horizontal

Stair

Use for a continuously graspable top rail.





Heights **Applications** 36", 42" Horizontal, Stair*







*Stair crossover applications can only be achieved with the use of a swivel crossover bracket. See page 53 (item# XX25RCSWSCBKTAL).

ALUMINUM JOIST MOUNT POST

Use with steel deck framing or wood framing.



Heights 63"

Applications Horizontal





ALUMINUM POST WITH PREMOUNTED BRACKETS Use for simple and quick post applications.





Applications

Horizontal



Brackets

Line, End, Corner

Simplify Step 3 by choosing Assembled Square Baluster Panels, shown on page 23.

STEPS 1, 2A, 2B: PICK A COMPOSITE POST STYLE

STEP 3: GO WITH A RAIL KIT



Each 4" x 4" and 6" x 6" post sleeve fits over a 4" x 4" pressure treated post or equivalent post mount.
6" x 6" width only available in Classic White.



Heights

Widths

39", 108" 4" x 4", 6" x 6"













POST SLEEVE CAP

6" x 6" width only available in Classic White.



Widths

4" x 4", 6" x 6"













Opt for a post cap light variation. Details on page 60.



POST SLEEVE SKIRT

6" x 6" width only available in Classic White.



Widths

4" x 4", 6" x 6"









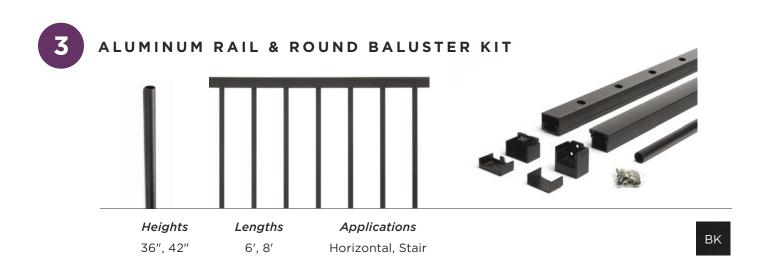


VL

ALUMINUM RAIL & SQUARE BALUSTER KIT

Heights Lengths Applications


Horizontal, Stair



ASSEMBLED SQUARE BALUSTER PANEL

6', 8'

Use for simple and quick rail applications. Brackets sold separately.



Heights 36", 42"


36", 42"

Lengths 4', 6', 8'

Applications
Horizontal

ВК

ROD RAIL KIT





Heights 36", 42" Lengths 6', 8'

Applications Horizontal, Stair






second color denotes infill.

MESH RAIL KIT

Mesh infill sold separately. Continue to Step 4 to complete your build.





Heights 36", 42"

Lengths 6', 8'

Applications Horizontal, Stair





GLASS RAIL KIT

Glass infill sold separately. Continue to Step 4 to complete your build.





Lengths

Applications

6′

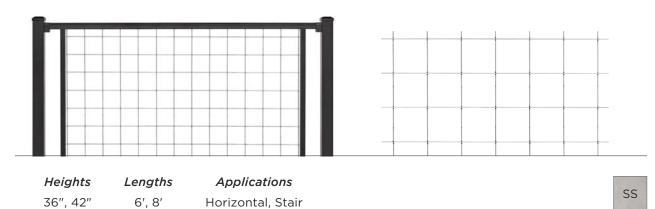
Horizontal





STEP 4: MESH & GLASS INFILL PANELS

MESH INFILL PANEL



GLASS INFILL PANEL

Visit glass.trex.com to order custom glass panels to complete your build.



Additional Specs

36" (914 mm) high rail: 1/4" x 32-5/16" x 67" max. (6 mm x 821 mm x 1702 mm) 42" (1067 mm) high rail: 1/4" x 38-5/16" x 67" max. (6 mm x 973 mm x 1702 mm)

> Want an additional surface for drinks, planters and more? Add a cocktail rail using Transcend or Select deck boards. For installation, see Cocktail Rail Bracket on page 52.

> > Not compatible with Signature Glass railing.



Traditional style made simple WITH RAIL KITS

A Transcend kit includes composite top and bottom rails and your choice of square composite or round aluminum balusters. That means:



Fewer steps in your selection and ordering processes



Railing componentry all in one box*

•••••••••••••••••••••••••••••••••



Pre-designed in our most popular looks







KIT 2: RAIL & ROUND ALUMINUM BALUSTER







KIT 3: COCKTAIL RAIL & ROUND ALUMINUM BALUSTER



A cocktail rail kit allows for a Transcend or Select deck board** to be installed on top of a Universal top/bottom rail, creating the perfect flat surface for beverages, planters

Cocktail rail kits only available with rails in WT with round aluminum balusters in BK.

*Post sleeve, cap and skirt sold separately. **All deck boards sold separately.

Look A: Rail Kit

Available in our most popular composite hues, a Transcend kit simplifies decision making.



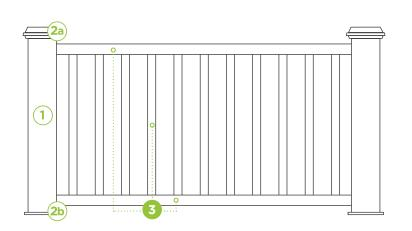
Look B: Custom Build

To choose from our full suite of colors and additional baluster options, go custom.

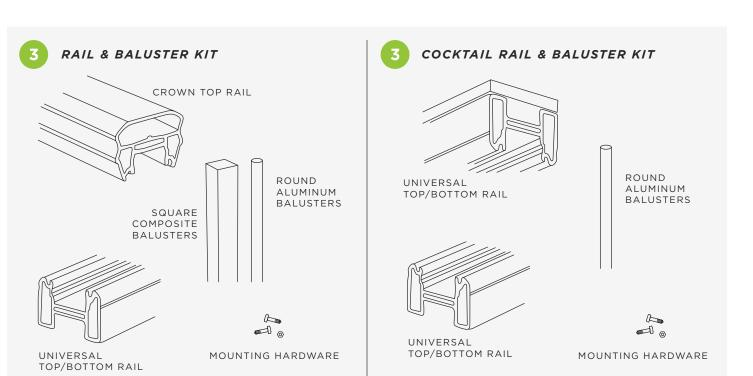


- **POST SLEEVE**
- **POST SLEEVE CAP**
- **POST SLEEVE SKIRT**
- **TOP RAIL**
- **BOTTOM RAIL**
- INFILL
- ACCESSORY INFILL KIT





- POST SLEEVE
- **POST SLEEVE CAP**
- POST SLEEVE SKIRT
- RAIL KIT: TOP RAIL, **BOTTOM RAIL, INFILL**



RAIL & BALUSTER KIT COLORS:



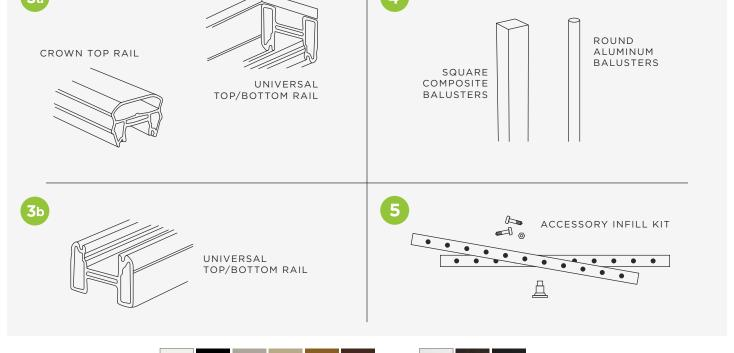


COCKTAIL RAIL & BALUSTER KIT COLORS:



Aluminum







Product Options

STEPS 1, 2A, 2B: PICK A POST STYLE

POST SLEEVE

Each 4" x 4" and 6" x 6" post sleeve fits over a 4" x 4" pressure treated post or equivalent post mount. 6" x 6" width only available in Classic White.



Heights

Widths

39", 108" 4" x 4", 6" x 6"













POST SLEEVE CAP

6" x 6" width only available in Classic White.



Widths

4" x 4", 6" x 6"













Opt for a post cap light variation. Details on page 60.



POST SLEEVE SKIRT

6" x 6" width only available in Classic White.



Widths

4" x 4", 6" x 6"











LOOK A

Simply continue with Step 3 to complete your kit look.

LOOK B

Jump to Steps 3a and 3b on the next page to build your custom look.

STEP 3: GO WITH A RAIL KIT

RAIL & SQUARE COMPOSITE BALUSTER KIT

Use for simplified, pre-designed rail applications.





Lengths

6', 8' (67.5", 91.5")

Applications Horizontal, Stair



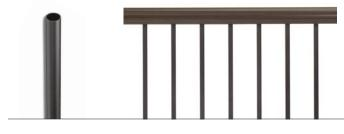








Use for simplified, pre-designed rail applications.





36", 42"

Lengths 6', 8' (67.5", 91.5")

Applications Horizontal, Stair

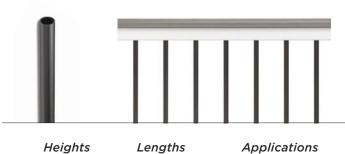








Use for simplified, pre-designed rail applications. Only Trex Transcend and Select deck boards can be used for cocktail rail applications. Boards sold separately.





6', 8' (67.5", 91.5")

Horizontal, Stair



WT

STEP 3A: PICK A TOP RAIL

CROWN TOP RAIL Lengths 6', 8' (67.5", 91.5")

UNIVERSAL TOP/BOTTOM RAIL

Use for cocktail rail applications.



STEP 3B: PICK A BOTTOM RAIL

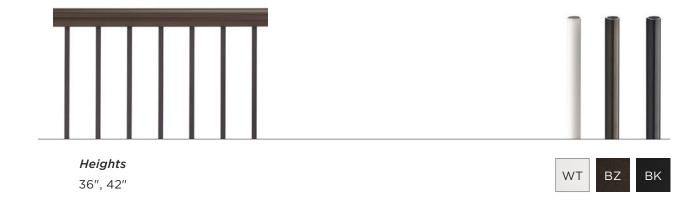
UNIVERSAL TOP/BOTTOM RAIL



STEP 4: CHOOSE AN INFILL



ROUND ALUMINUM BALUSTERS



GLASS INFILL PANEL

Visit **glass.trex.com** to order custom glass panels to complete your build.



Additional Specs

36" (914 mm) high rail: 1/4" x 32-5/16" x 67" max. (6 mm x 821 mm x 1702 mm) 42" (1067 mm) high rail: 1/4" x 38-5/16" x 67" max. (6 mm x 973 mm x 1702 mm)

6', 8'

(67.5", 91.5")

STEP 5: SELECT AN ACCESSORY INFILL KIT

SQUARE COMPOSITE BALUSTER INFILL KIT Use this hardware to assemble a railing section consisting of square composite balusters.









ROUND ALUMINUM BALUSTER INFILL KIT

Use this hardware to assemble a railing section consisting of round aluminum balusters.

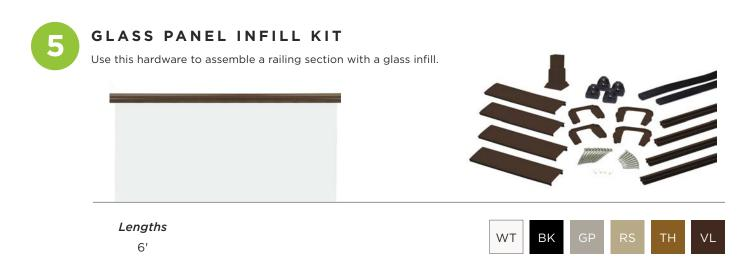












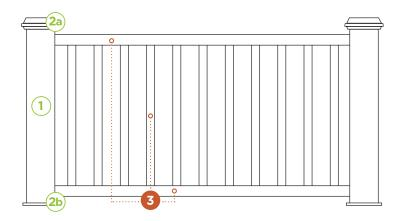
34 PLEASE REFER TO SKU PAGES FOR ACTUAL DIMENSIONS.



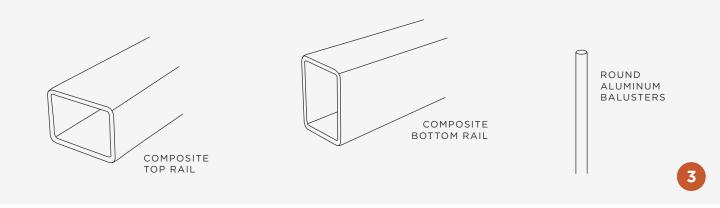
The Standard Look

Trex Select rails and balusters come in one neutral colorway—which means choosing your Trex Post Components is the only choice you'll have to make.





- 1 POST SLEEVE
- 2a) POST SLEEVE CAP
- 2b) POST SLEEVE SKIRT
- RAIL KIT: TOP RAIL, BOTTOM RAIL, INFILL



KIT COLORS:

Product Options

STEPS 1, 2A, 2B: PICK A POST STYLE

POST SLEEVE

Each 4" x 4" and 6" x 6" post sleeve fits over a 4" x 4" pressure treated post or equivalent post mount.
6" x 6" width only available in Classic White.



Heights

Widths

39", 108" 4" x 4", 6" x 6"













POST SLEEVE CAP

6" x 6" width only available in Classic White.



Widths

4" x 4", 6" x 6"













Opt for a post cap light variation. Details on page 60.



POST SLEEVE SKIRT

 $6" \times 6"$ width only available in Classic White.



Widths

4" x 4", 6" x 6"














STEP 3: GO WITH A RAIL KIT

RAIL & ROUND ALUMINUM BALUSTER KIT

Use for simplified, pre-designed rail applications.





Heights 36", 42"

S 2" Lengths
6', 8'
(67.5", 91.5")

ApplicationsHorizontal, Stair

WT

Want an additional surface for drinks, planters and more? Add a cocktail rail using Transcend or Select deck boards.

78 PLEASE REFER TO SKU PAGES FOR ACTUAL DIMENSIONS.

PLEASE REFER TO SKU PAGES FOR ACTUAL DIMENSIONS.




TREX RAILING enhancements

Whether you want to brighten your outdoor space or ensure it's accessible, a few add-ons can truly elevate a deck. Our enhancements are just as durable and design-minded as our railing.



OUTDOOR LIGHTING


ADA HANDRAIL





ALUMINUM GATES

42



ALUMINUM ADA COMPLIANT HANDRAIL

STRENGTH, DURABILITY & ACCESSIBILITY

Compatible with every Trex railing option, our sturdy aluminum handrail features a durable, powder-coated finish that resists fading and corrosion.

Find product specifications on page 62.



44

OUTDOOR LIGHTING

HOW SPACES GO FROM INVISIBLE TO INVITING

Our soft white, energy-efficient LED lighting includes post cap lights, recessed deck lights, stair risers and more, all backed by a limited warranty.

Discover lighting options compatible with every Trex railing line on page 60.





ALUMINUM GATES

ENTER SUPERIOR SECURITY

Our powder-coated aluminum gates add secure entrances to any outdoor space and can be easily customized up to 48" wide.

See color and baluster options on page 63.

TREX POST COMPONENTS

POST SLEEVE

COM	PONENT	DIMENSIONS	ITEM #	COLORS
Post Sleeve Includes 1 post sleeve.		4" x 4" x 39" Composite Post Sleeve Actual external dimensions: 4.45 in x 4.45 in x 40 in (113 mm x 113 mm x 101 cm)	XX040439APS	WT BK GP
includes i post sieeve.		4" x 4" x 108" Composite Post Sleeve Actual external dimensions: 4.45 in x 4.45 in x 108 in (113 mm x 113 mm x 274 cm)	XX0404108APS	RS TH VL
		6" x 6" x 39" Composite Post Sleeve Actual external dimensions: 5.5 in x 5.5 in x 39 in (139 mm x 139 mm x 990 mm)	WT060639APS	WT
		6" x 6" x 108" Composite Post Sleeve Actual external dimensions: 5.5 in x 5.5 in x 108 in (139 mm x 139 mm x 274 cm)	WT0606108APS	VVI

POST SLEEVE CAP

COMPONENT	DIMENSIONS	ITEM #	COLORS
Post Sleeve Cap Includes 1 post sleeve cap. Also available with LED lighting. See page 60.	Flat 4" x 4" Composite Post Sleeve Cap Actual internal dimensions: 4.55 in x 4.55 in (115 mm x 115 mm)	PXXSQCAP4X4	WT BK GP RS TH VL
	Flat 6" x 6" Composite Post Sleeve Cap Actual internal dimensions: 5.55 in x 5.55 in (140 mm x 140 mm)	PWTSQCAP6X6	WT



POST SLEEVE SKIRT

COMPONENT	DIMENSIONS	ITEM #	COLORS
Post Sleeve Skirt Includes 1 post sleeve skirt.	4" x 4" Composite Post Sleeve Skirt Actual internal dimensions: 4.55 in x 4.55 in (115 mm x 115 mm)	PXXSKIRT4X4	WT BK GP RS TH VL
	6" x 6" Composite Post Sleeve Skirt Actual internal dimensions: 5.55 in x 5.55 in (140 mm x 140 mm)	PWTSKIRT6X6	WT

TREX POST COMPONENTS

ACCESSORIES

COMPONENT	DESCRIPTION	ITEM #	COLORS
Aluminum Surface Mount Post Includes 2 aluminum inserts with set screws and (1) 2.5" IRC-compliant	The Surface Mount Post is an alternative to a traditional wood post under the post sleeve. It is designed to be used on either decks or	ALPOSTMOUNT36	2/2
Aluminum post with base.	concrete surfaces. Actual external dimensions of insert: 3.75 in x 3.75 in x 7 in (95 mm x 95 mm x 177 mm)	ALPOSTMOUNT42	n/a
Aluminum Surface Mount Post Hardware Includes hardware for 2.5" Trex Signature surface mount posts, 1 aluminum backer plate, 4 HG carriage bolts and 4 HG washers and nuts.	Designed specifically to connect the 36" or 42" Trex Surface Mount Post to a wood substructure.	ALPOSTHWDECK	n/a
Aluminum Joist Mount Post Includes (1) 63" aluminum post (cut-to-length), 2 aluminum inserts with set screws, (2) 1/2" HG bolts, washers and nuts, 1 bolt spacing template and (16) 316 SS screws.	For use with all Trex railing heights and 4" x 4" and 6" x 6" Trex composite post sleeves. Actual external dimensions of insert: 3.75 in x 3.75 in x 7 in (95 mm x 95 mm x 177 mm)	CPJMNTPOST63	n/a



Consult your local building department for project design and material specification review.

TREX SIGNATURE RAILING

1+2 POSTS, CAPS & SKIRTS

COMPONENT	ORIENTATION	DIMENSIONS	ITEM #	COLORS
Aluminum Post	Horizontal	2.5" x 2.5" x 37" Post	XXAL252537RCAP	
Includes post, cap and skirt.	Horizontal	2.5" x 2.5" x 43" Post	XXAL252543RCAP	WT BZ BK
	Stair	2.5" x 2.5" x 53" Post	XXAL252553RCAP	
Aluminum Crossover Post Includes post with		2.5" x 2.5" x 36" Crossover Post	XXAL252536RCCP	WT
premounted crossover bracket and skirt.	Horizontal	2.5" x 2.5" x 42" Crossover Post	XXAL252542RCCP	BZ BK
Aluminum Joist Mount Post Includes post, cap, skirt, hardware and spacing template. For use with steel deck framing or wood framing.	Horizontal	2.5" x 2.5" x 63" Joist Mount Post	XXJMNTPOST63	WT BZ BK
Aluminum Post	Line	2.5" x 2.5" x 37" Post with Brackets	BKAL252537RCAPLINE	
with Premounted Brackets Includes post with premounted	Line	2.5" x 2.5" x 43" Post with Brackets	BKAL252543RCAPLINE	
brackets, cap and skirt.	End	2.5" x 2.5" x 37" Post with Brackets	BKAL252537RCAPEND	BK
	EIIU	2.5" x 2.5" x 43" Post with Brackets	BKAL252543RCAPEND	DΝ
	Corne	2.5" x 2.5" x 37" Post with Brackets	BKAL252537RCAPCNR	
	Corner	2.5" x 2.5" x 43" Post with Brackets	BKAL252543RCAPCNR	

Dimensions above are nominals. See below for actuals and metrics.

2.5 in x 2.5 in x 42 in (63 mm x 63 mm x 106 cm) 2.5 in x 2.5 in x 63 in (63 mm x 63 mm x 160 cm)

2.5 in x 2.5 in x 36 in (63 mm x 63 mm x 914 mm) 2.5 in x 2.5 in x 37 in (63 mm x 63 mm x 939 mm) 2.5 in x 2.5 in x 37 in (63 mm x 63 mm x 134 cm)

TREX SIGNATURE RAILING

3 RAIL KITS

	COMPONENT	ORIENTATION	DIMENSIONS	ITEM #	COLORS
	Aluminum Rail &		6' x 36" Rail & Baluster Kit	XXASO636HRK	
	Square Baluster Kit		8' x 36" Rail & Baluster Kit	XXAS0836HRK	
	Includes top rail, bottom rail, balusters and mounting and support hardware.	Horizontal	6' x 42" Rail & Baluster Kit	XXAS0642HRK	
			8' x 42" Rail & Baluster Kit	XXAS0842HRK	WT BZ
			6' x 36" Rail & Baluster Kit	XXAS0636SRK	BK
		Stair	8' x 36" Rail & Baluster Kit	XXAS0836SRK	
		Stall	6' x 42" Rail & Baluster Kit	XXAS0642SRK	
			8' x 42" Rail & Baluster Kit	XXAS0842SRK	
ŋ	Aluminum Rail &		6' x 36" Rail & Baluster Kit	BKAR0636HRK	
Z	Round Baluster Kit	Horizontal	8' x 36" Rail & Baluster Kit	BKAR0836HRK	
RAILIN	Includes top rail, bottom rail, balusters and mounting and support hardware.		6' x 42" Rail & Baluster Kit	BKAR0642HRK	
			8' x 42" Rail & Baluster Kit	BKAR0842HRK	
⊃ Z		Stair	6' x 36" Rail & Baluster Kit	BKAR0636SRK	BK
ALUMINUM			8' x 36" Rail & Baluster Kit	BKAR0836SRK	
AL			6' x 42" Rail & Baluster Kit	BKAR0642SRK	
			8' x 42" Rail & Baluster Kit	BKAR0842SRK	
	Aluminum Assembled Square Baluster Panel		4' x 36" Assembled Panel	BKAS0436HRPNL	
	Includes a preassembled panel of railing with square balusters.		6' x 36" Assembled Panel	BKAS0636HRPNL	
ŀ	Mounting hardware sold separately.	Horizontal	8' x 36" Assembled Panel	BKAS0836HRPNL	BK
		norizontal	4' x 42" Assembled Panel	BKAS0442HRPNL	-
			6' x 42" Assembled Panel	BKAS0642HRPNL	
			8' x 42" Assembled Panel	BKAS0842HRPNL	

Dimensions above are nominals. See below for actuals and metrics.

4' x 36": 48 in x 36 in (122 cm x 914 mm) 6' x 36": 72 in x 36 in (182 cm x 914 mm) 8' x 36": 96 in x 36 in (243 cm x 914 mm) 4' x 42": 48 in x 42 in (122 cm x 106 cm) 6' x 42": 72 in x 42 in (182 cm x 106 cm) 8' x 42": 96 in x 42 in (243 cm x 106 cm)

TREX SIGNATURE RAILING

3 RAIL KITS (continued)

	COMPONENT	ORIENTATION	DIMENSIONS	ITEM #	COLORS
	Rod Rail Kit		6' x 36" Rod Rail Kit	XXXXROD0636HRK	
	Includes top rail, bottom rail, rods and mounting and support hardware.	Horizontal	8' x 36" Rod Rail Kit	XXXXROD0836HRK	
AIL		HONZONIA	6' x 42" Rod Rail Kit	XXXXROD0642HRK	
<u>~</u>			8' x 42" Rod Rail Kit	XXXXROD0842HRK	BKPL
ROD			6' x 36" Rod Rail Kit	XXXXROD0636SRK	BZPL BKBK
	 	Chair	8' x 36" Rod Rail Kit	XXXXROD0836SRK	First color denotes rails; second color
		Stair	6' x 42" Rod Rail Kit	XXXXROD0642SRK	denotes infill.
			8' x 42" Rod Rail Kit	XXXXROD0842SRK	
	Mesh Rail Kit		6′ x 36″ Mesh Railing Kit	XXA0636PNLHRK	
	Includes top rail, bottom rail, foot block, verticals,	Horizontal	8′ x 36″ Mesh Railing Kit	XXA0836PNLHRK	
AILING	anti-rattle gaskets, hardware and bracket pack.		6' x 42" Mesh Railing Kit	XXA0642PNLHRK	
	Mesh infill sold separately.		8' x 42" Mesh Railing Kit	XXA0842PNLHRK	BZ
SH			6' x 36" Mesh Railing Kit	XXA0636PNLSRK	BK
ы Ш Е		Stair	8' x 36" Mesh Railing Kit	XXA0836PNLSRK	
		Stail	6' x 42" Mesh Railing Kit	XXA0642PNLSRK	
			8' x 42" Mesh Railing Kit	XXA0842PNLSRK	
	Glass Rail Kit				
RAILING	Includes top rail, bottom rail, foot block, hardware and bracket pack.				
R A I	To complete your rail section, visit glass.trex.com	Horizontal	6' Glass Railing Kit	XXA06HGLRK	WT
GLASS			<u>-</u>		ВК

Dimensions above are nominals. See below for actuals and metrics.

6' x 36": 72 in x 36 in (182 cm x 914 mm) 6' x 42": 72 in x 42 in (182 cm x 106 cm) 6': 72 in (182 cm)

XX=COLOR PREFIX XXXX=COLOR COMBINATION WT Classic White BZ Bronze BK Charcoal Black PL Platinum

TREX SIGNATURE RAILING

4 INFILL PANEL

	COMPONENT	ORIENTATION	DIMENSIONS	ITEM #	COLORS
			6' x 36" Mesh Panel	SSMESH0636HZ	
	Mesh Panel	Horizontal	8' x 36" Mesh Panel	SSMESH0836HZ	
	Includes 316L stainless steel mesh panel. For use with Trex Signature Mesh Rail Kit.		8' x 42" Mesh Panel	SSMESH0842HZ	SS
Ш Z d	Ü	Stair	Universal 316L Mesh Panel	SSMESHUNIVST	
۵					
田 S 田			PANEL A (WIDTH)	B C (HEIGHT) (CROSS-HATCH	HING)
Σ			6' x 36" Horizontal 64"	32.375"	
	В	Ċ	8' x 36" Horizontal 88"	32.375"	
			8' x 42" Horizontal 88"	38.375"	
			8' x 42" Stair 108.1875"	36.1875"	
	A				
PANEL	Glass Panel	Horizontal	for 36" Rail Height	To source your infill	panel,
GLASS	For use with Trex Signature Glass Rail Kit.	HORIZORICAL	for 42" Rail Height	visit glass.trex.co	om

Dimensions above are nominals. See below for actuals and metrics.

6' x 36": 64 in x 32.375 in (162 cm x 822 mm) 8' x 42": 88 in x 38.375 in (223 cm x 974 cm) Universal 316: 108.1875 in x 36.1875 in (274 cm x 919 mm)

ACCESSORIES

COMPONENT	DESCRIPTION	ITEM #	COLORS
IRC Aluminum Mounting Plate & Hardware Includes hardware for 2.5" IRC Trex Signature surface mount posts, 1 aluminum backer plate, 4 HG carriage bolts and 4 HG washers and nuts.	Surface mount post attachment hardware for wood substructure used to achieve IRC-compliant post attachment.	ALPOSTHWDECK	n/a
Concrete Post Mount Kit Includes (4) 3/8" x 3-3/4" (9.5 mm x 76 mm) expansion anchors, 4 flat washers and 4 hex nuts.	Surface mount post attachment hardware for concrete used to achieve IRC-compliant post attachment.	ALPOSTHWCONC	n/a

TREX SIGNATURE RAILING

ACCESSORIES (continued)

COMPONENT	DESCRIPTION	ORIENTATION	ITEM #	COLORS
Fascia Mount Bracket - Wood Framing Includes fascia mount bracket.	Required for the mounting of Trex Signature joist mount post; for fascia mount applications only.	n/a	XXFMNTWOOD	WT BZ BK
Fascia Mount Post - Corner Kit Includes fascia mount bracket and hardware for 2.5" Trex Signature joist mount post.	Mounting bracket and hardware for joist mount double-corner posts, used for fascia-mounted Trex Signature railing installations. Fascia mount brackets also required. For wood frames only.	n/a	XXCORNERFMNTWOOD	WT BZ BK
Rod Rail Vertical Cut Kits			XX36RODHVERTK	
Includes end verticals, anti-rattle straws	Use as an accessory for cut rod rail kit sections.	Horizontal	XX42RODHVERTK	BK PL
and mounting hardware.	Brackets not included.		XX36RODSVERTK	
		Stair	XX42RODSVERTK	
Mesh Rail Vertical Cut Kits		Horizontal	XX36MSHHVERTK	BZ BK
Includes end verticals, anti-rattle straws	Use as an accessory for cut mesh rail kit sections.		XX42MSHHVERTK	
and mounting hardware.	Includes 1 bracket pack.	Stair	XX36MSHSVERTK	
			XX42MSHSVERTK	
Trex Signature Bracket Templates Includes 1 reusable template.	Simplify bracket placement when installing Trex Signature aluminum railing with 4" x 4" Trex composite post sleeves.	Horizontal	SIGTEMP4X4SLEEVE	. n/a
The Separation	Simplify bracket placement when installing Trex Signature aluminum posts.		SIGTEMPIRCPOST	
Cocktail Rail Bracket Includes 10 brackets and 40 color-matched screws.	Mounting hardware to attach a deck board or 2" x 4" cocktail rail to the top rail of Trex Signature rail kits. Only Trex Transcend and Select deck boards can be used. Not compatible with Signature glass.	n/a	XXCTBKTAL10PK	WT BZ BK

TREX SIGNATURE RAILING

ACCESSORIES (continued)

COMPONENT	DESCRIPTION	ORIENTATION	ITEM #	COLORS
Fixed Bracket Includes 2 top rail brackets with covers.		Horizontal	XXFHBKTAL	WT
2 bottom rail brackets with covers and 1 fastener pack.	Supplementary brackets for cut rail sections.	Stair	XXFSBKTAL	BZ BK
Tabless Fixed Bracket Includes 2 top rail brackets with covers, 2 bottom rail brackets with covers, 1 fastener pack and (2) 3M VHB adhesive tabs.	Brackets with tabs removed to work with assembled panels, glass railing and mesh railing.	Horizontal	XXFHBKTALPNL	WT BZ BK
Swivel Bracket Includes 2 swivel brackets: 1 top and 1 bottom,	Use for angled applications to achieve up to a 45° angle	Horizontal	XXSWHBKTAL	WT BZ
2 fastener covers and 1 fastener pack.	off the post.	Stair	XXSWSBKTAL	BK
Compound Swivel Bracket Includes 2 compound swivel brackets: 1 top and 1 bottom, 2 fastener covers and 1 fastener pack.	Use for applications where maximum bracket flexibility is required, such as flared stair railing. Use in place of fixed stair brackets.	Stair	XXCPDSWBKTAL	WT BZ BK
Crossover Bracket Includes crossover bracket, cover and mounting hardware.	Use to create continuously graspable top rail on horizontal sections. Bracket is included on horizontal crossover posts (see page 48).	Horizontal	XX25FHCBKTAL	WT BZ BK
Swivel Crossover Bracket Includes 1 swivel crossover bracket and 2 post-to-bracket fasteners.	Use to maintain an uninterrupted top rail down stairs. Internal nut loosens to allow various angles.	Stair	XX25RCSWSCBKTAL	WT BZ BK
Aluminum Foot Block Includes 1 foot block, anchor and fastener.	Use to reinforce the bottom rail. Required for 8' sections.	Horizontal	XXALFTBLK	WT BZ BK
Extended Aluminum Foot Block Includes 1 foot block, anchor and fastener.	Use for stairs or unique situations when rail heights differ. This cut-to-length accessory will provide extra reach and support to the rail section.	n/a	XXAL08FTBLK	WT BZ BK
Touch-up Pen Includes 1 touch-up pen.	If you scratch a Trex Signature aluminum rail, use these touch-up pens to make the issue disappear.	n/a	XXTOUCHUPPEN	WT BZ BK

TREX TRANSCEND RAILING

RAIL KITS

	COMPONENT	ORIENTATION	DIMENSIONS	ITEM #	COLORS
R S	Rail & Square Composite Baluster Kit		6′ x 36″ Rail & Baluster Kit	XX0636HRK	
STE	Includes Crown top rail, Universal top/bottom rail, square composite	Horizontal	8' x 36" Rail & Baluster Kit	XX0836HRK	WT BK
ALU	balusters, baluster spacers, adjustable foot block and mounting hardware.	riorizoritai	6' x 42" Rail & Baluster Kit	XX0642HRK	VL
Ш	Color option indicates rails and balusters.		8' x 42" Rail & Baluster Kit	XX0842HRK	
OSIT			6′ x 36″ Rail & Baluster Kit	WT0636SRK	WT
СОМРС		Stair	8' x 36" Rail & Baluster Kit	XX0836SRK	WT BK
			8' x 42" Rail & Baluster Kit	XX0842SRK	VL
S S	Rail & Round Aluminum Baluster Kit		6′ x 36″ Rail & Baluster Kit	XXRD0636HRK	
BALUSTE	Includes Crown top rail, Universal top/bottom rail, round aluminum balusters, baluster spacers, adjustable foot block and mounting hardware. Color option indicates rails. Round aluminum balusters come in Charcoal Black.	Horizontal	8' x 36" Rail & Baluster Kit	XXRD0836HRK	
		T.O. Zonica	6' x 42" Rail & Baluster Kit	XXRD0642HRK	WT BK
Σ			8' x 42" Rail & Baluster Kit	XXRD0842HRK	VL
ALUMINUM		Stair	8' x 36" Rail & Baluster Kit	XXRD0836SRK	
A			8' x 42" Rail & Baluster Kit	XXRD0842SRK	
J-L	Cocktail Rail & Round Aluminum Baluster Kit Includes 2 Universal top/bottom rails, round aluminum balusters, baluster spacers, adjustable foot block and	Horizontal -	6′ x 36″ Cocktail Rail & Baluster Kit	WTRD0636HRKCKTL	
CKTAIL RA	mounting hardware. Color option indicates rails. Round aluminum balusters come in Charcoal Black. Only Trex Transcend and Select deck boards can be used for cocktail rail application.		8' x 36" Cocktail Rail & Baluster Kit	WTRD0836HRKCKTL	WT
000		Stair	8′ x 36″ Cocktail Rail & Baluster Kit	WTRD0836SRKCKTL	

Dimensions above are nominals. See below for actuals and metrics.

6' x 36": 67.5 in x 36 in (171 cm x 914 mm) 8' x 36": 91.5 in x 36 in (232 cm x 914 mm) 6' x 42": 67.5 in x 42 in (171 cm x 106 cm) 8' x 42": 91.5 in x 42 in (232 cm x 106 cm)

TREX TRANSCEND RAILING

TOP RAILS

COMPONENT	DIMENSIONS	ITEM #	COLORS
Crown Top Rail Includes 1 Crown top rail.	6' Crown Top Rail	XXCROWNTR06	WT BK GP
	8' Crown Top Rail	XXCROWNTR08	RS TH VL
Universal Top/Bottom Rail Includes 1 Universal top/bottom rail.	6' Universal Top Rail	XXUNIVTBR06	WT BK GP
For use when installing a cocktail rail application.	8' Universal Top Rail	XXUNIVTBR08	RS TH VL

BOTTOM RAILS

COMPONENT	DIMENSIONS	ITEM #	COLORS
Universal Top/Bottom Rail Includes 1 Universal top/bottom rail.	6' Universal Bottom Rail	XXUNIVTBR06	WT BK GP
	8' Universal Bottom Rail	XXUNIVTBR08	RS TH VL

Dimensions above are nominals. See below for actuals and metrics.

6': 67.5 in (171 cm) 8': 91.5 in (232 cm)

TREX TRANSCEND RAILING

4 INFILLS

		COMPONENT	ORIENTATION	DIMENSIONS	ITEM #	COLORS
OSIT	0	Square Composite Balusters	n/a	Balusters for 36" Rail Height 16 pack	XX020230SBK	WT BK GP
	COMP	Includes 16 square composite balusters.	n/a	Balusters for 42" Rail Height 16 pack	XX020236SBK	RS TH VL
	Σ) Z	Round Aluminum Balusters	n/a	Balusters for 36" Rail Height 20 pack	XXTA30RBK	WT
	Round Aluminum Balusters Includes 20 round aluminum balusters.	n/a	Balusters for 42" Rail Height 20 pack	XXTA36RBK	BZ BK	
	PANEL	Glass Panel	Horizontal	for 36" Rail Height	To source your infill	
	For use with Trex Transcend Glass Panel Infill Kit.		HOHZOHIA	for 42" Rail Height	visit glass.trex.c	om

Dimensions above are nominals. See below for actuals and metrics.

Composite 36": 1.418 in x 1.418 in x 30.375 in (36 mm x 36 mm x 771 mm) Composite 42": 1.418 in x 1.418 in x 36.375 in (36 mm x 36 mm x 923 mm)

Aluminum 36": .75 in x 30.25 in (19 mm x 768 mm) Aluminum 42": .75 in x 36.25 in (19 mm x 920 mm)

HOW MANY BALUSTERS DO YOU NEED TO COMPLETE A RAILING SECTION?

BALUSTER TYPE	ORIENTATION	6' SECTION	8' SECTION
Square	Horizontal	13	18
composite	Stair	11	15
Round	Horizontal	15	20
aluminum	Stair	12	16

TREX TRANSCEND RAILING

5 ACCESSORY INFILL KITS

	COMPONENT	ORIENTATION	DIMENSIONS	ITEM #	COLORS
Щ	Square Composite Baluster Infill Kit	Horizontal	6' Accessory Infill Kit	XXSQHIK06	
POSIT	Includes 2 baluster spacers, adjustable foot block	110112011101	8' Accessory Infill Kit	XXSQHIK08	WT BK GP
COMP	and mounting hardware.	Chain.	6' Accessory Infill Kit	XXSQSIK06	RS TH VL
		Stair	8' Accessory Infill Kit	XXSQSIK08	
	Round Aluminum Baluster	Horizontal	6' Accessory Infill Kit	XXRDHIK06	
M N N N N	Infill Kit Includes 2 baluster spacers, adjustable foot block and mounting hardware.	Horizontal	8' Accessory Infill Kit	XXRDHIK08	WT BK GP
		G	6' Accessory Infill Kit	XXRDSIK06	RS TH VL
∢		Stair	8' Accessory Infill Kit	XXRDSIK08	
GLASS	Glass Panel Infill Kit Includes panel support moldings, adjustable foot block and mounting hardware.	Horizontal	6' Accessory Infill Kit	XXGLIK06	WT BK GP RS TH VL

Dimensions above are nominals. See below for actuals and metrics.

6': 67.5 in (171 cm) 8' : 91.5 in (232 cm) TREX TRANSCEND RAILING

TREX SELECT RAILING

TREX TRANSCEND RAILING

ACCESSORIES

COMPONENT	DESCRIPTION	ORIENTATION	ITEM #	COLORS
Trex Transcend Bracket Templates Includes 1 reusable template.	Reusable template to simplify bracket placement when installing Trex Transcend Railing with 4" x 4" Trex Composite Post Sleeves.	Horizontal	TSCTEMP4X4SLEEVE	n/a
Foot Block Includes 1 adjustable foot block.	Use to reinforce the rail; required for every Trex composite rail section.	n/a	XXFTBLKPC	WT BK GP RS TH VL
Mounting Hardware for Cut Rails Includes 2 Crown top rail gaskets, 4 Universal	The perfect solution for any installation that requires making	Horizontal	XXHZACCYKIT	WT BK GP
top/bottom rail gaskets, 4 RSB rail brackets, 8 rail-to-bracket fasteners and 8 rail-to-post fasteners.	two railing sections from one kit.	Stair	XXSTACCYKIT	RS TH VL
Transcend RSB Bracket Pack	Use this with mounting hardware	Horizontal	TSHBRACKET	,
Includes RSB rail brackets, rail-to-bracket fasteners and rail-to-post fasteners.	kit without the gaskets.	Stair	TSSBRACKET	n/a
O° Rail Gasket Pack Includes 2 Crown top rail	Gasket pack for Trex Transcend railing installed at a 0° angle off	Horizontal	XXOOHGASK	WT BK GP RS
gaskets and 4 Universal top/bottom rail gaskets.	the post. Hardware not included.	Stair	XX00SGASK	TH VL
22.5° Rail Gasket Pack Includes 2 Crown top rail gaskets and 4 Universal top/bottom rail gaskets.	Gasket pack for Trex Transcend railing installed at a 22.5° angle off the post. Hardware not included.	Horizontal	XX22HGASK	WT BK GP RS TH VL
45° Birdsmouth Gasket Pack Includes (4) 45° adapters for RSB Rail Brackets, 2 Crown top rail gaskets and 4 Universal top/bottom rail gaskets.	For 4" x 4" post. Bracket adapter pack for Trex Transcend railing installed at a 45° angle off the post. Hardware not included.	Horizontal	XX45RSBADAPK	WT BK GP RS TH VL
45° Gasket Pack Includes 2 Crown top rail gaskets and 4 Universal top/bottom rail gaskets.	For 6" x 6" post. Bracket adapter pack for Trex Transcend railing installed at a 45° angle off the post. Hardware not included.	Horizontal	WT45HGASK	WT

TREX SELECT RAILING

3 RAIL KITS

	COMPONENT	ORIENTATION	DIMENSIONS	ITEM #	COLORS
S	Rail & Round Aluminum		6' x 36" Rail & Baluster Kit	WTRD0636HSELK	
STER	Baluster Kit Includes top rail, bottom rail, round aluminum balusters, adjustable foot	Horizontal	8' x 36" Rail & Baluster Kit	WTRD0836HSELK	
3 A L U	block and hardware pack. Color option indicates Classic White rails. Round aluminum balusters come	Horizontal	6' x 42" Rail & Baluster Kit	WTRD0642HSELK	
Σ	in Charcoal Black.		8′ x 42″ Rail & Baluster Kit	WTRD0842HSELK	WT
Z W			6′ x 36″ Rail & Baluster Kit	WTRD0636SSELK	
ALI		Stair	8' x 36" Rail & Baluster Kit	WTRD0836SSELK	
			8' x 42" Rail & Baluster Kit	WTRD0842SSELK	

Dimensions above are nominals. See below for actuals and metrics.

6' x 36": 67.5 in x 36 in (171 cm x 914 mm) 6' x 42": 67.5 in x 42 in (171 cm x 106 cm) 8' x 42": 91.5 in x 42 in (232 cm x 914 mm) 8' x 42": 91.5 in x 42 in (232 cm x 106 cm)

ACCESSORIES

COMPONENT	DESCRIPTION	ORIENTATION	ITEM #	COLORS
Mounting Hardware for Cut Rails Includes 8 bracket-to-post fasteners, 12 bracket-to-rail	Use to mount 1 section of Select rail. The perfect solution for any installation that requires making two	Horizontal	BKENHZBKT	ВК
fasteners and 4 railing brackets.	railing sections from one kit.	Stair	BKENSTBKT	
8' Aluminum Rail Stiffener Includes 1 aluminum rail stiffener.	Use to strengthen and stabilize the 8' rail. IRC-compliant applications only. Compatible with top rail only.	n/a	SELALRAILSTIFFENER	n/a
Foot Block Includes 1 adjustable foot block.	Use to reinforce the rail; required for every Trex composite rail section.	n/a	XXFTBLKPC	WT BK GP RS TH VL

XX=COLOR PREFIX

WT Classic White BK Charcoal Black GP Gravel Path RS Rope Swing TH Tree House VL Vintage Lantern

RAILING ENHANCEMENTS

OUTDOOR LIGHTING

COMPONENT	DIMENSIONS	ITEM #	COLORS
Flat Post Cap Light Includes LED Post Cap Light and 5.5' Male LightHub® Lead. Use with Trex 4" x 4" composite post sleeve.	4" x 4" LED Composite Post Cap Light Actual internal dimensions: 4.55 in x 4.55 in (115 mm x 115 mm)	XXSQLEDCAP4X4C	WT BK GP RS TH VL
Aluminum Post Cap Light Includes LED Aluminum Post Cap Light and 5.5' Male LightHub Lead. Use with Trex 2.5" x 2.5" Signature Aluminum Posts.	2.5" x 2.5" LED Aluminum Post Cap Light Actual internal dimensions: 2.6 in x 2.6 in (66 mm x 66 mm)	XXALCAPLED25	WT BZ BK
Aluminum Deck Rail Light Includes LED Deck Rail Light and 5.5' Male LightHub Lead.	LED Deck Rail Light Actual dimensions: 2.75 in (69 mm)	XXLAMPLEDC	WT BZ BK
Aluminum Wedge Deck Rail Light Includes LED Wedge Deck Rail Light and 5.5' Male LightHub Lead.	LED Deck Rail Light Actual dimensions: 1.875 in x 3 in (47 mm x 76 mm)	XXALPOSTLAMPLED	WT BZ BK
Aluminum Stair Riser Light Includes 4 LED Stair Riser Lights and 5.5' Male LightHub Lead.	Stair Riser Lights Actual dimensions: 1.25 in (31 mm)	XXRISERLED4PKC	WT BZ BK
Recessed Deck Light Includes 4 LED Recessed Lights and 5.5' Male LightHub Lead.	Recessed Deck Lights Actual dimensions: 1 in (25 mm)	RECESSLED4PKC	n/a

RAILING ENHANCEMENTS

OUTDOOR LIGHTING ACCESSORIES

COMPONENT	DIMENSIONS	ITEM #	COLORS
Transformer with Timer Includes transformer with	8.3A, 100W Dimmable Transformer Output Voltage: 12VDC	83DLTRANSFORMERCC	n/a
photo-activated timer and 20' LightHub wire extension cable.	2.5A, 30W Transformer Output Voltage: 12VDC	25DLTRANSFORMER	TI/ d
Multizone Transformer Adapter Splits the Transformer ports for multi-zone installs.	n/a	DL5TFSPLIT1PK	n/a
Dimmer Includes single channel with remote.	n/a	DLDIMMER	n/a
Forstner Bit Includes 6 bits.	Forstner Bit — 6 pack Actual dimensions: 1 in (25 mm)	DLBIT6PK	n/a
3-Way Splitter	n/a	DL3SPLIT6PK	n/a
6-Way Splitter	n/a	DL6SPLIT4PK	n/a
Wire Extension Cable	5' (1.52 m) Wire Extension Cable	DL5FTWR4PK	
	10' (3.04 m) Wire Extension Cable	DL10FTWR4PK	
	20' (6.09 m) Wire Extension Cable	DL20FTWR4PK	n/a
	40' (12.19 m) Wire Extension Cable	DL40FTWR2PK	
	60' (18.28 m) Wire Extension Cable	DL60FTWR1PK	
20' Transformer Wire	20' (6.09 m) Wire Cable	DL20FTWRTF1PK	n/a
Female-to-Female Adapter	n/a	DLFADAP6PK	n/a

Aluminum: WT Classic White BZ Bronze BK Charcoal Black

RAILING ENHANCEMENTS

ADA HANDRAIL

COMPONENT	DESCRIPTION	ITEM #	COLORS
Hand Rail	Install to create a continuously graspable 8' rail. Actual dimensions: 1.375 in x 96 in (34 mm x 243 cm)	XXALADARAIL8	WT BZ BK
Wall Return 90°	Termination bracket for ADA installation.	XXALADA90WR2G	WT BZ BK
Wall Mount	Supports the rail as it spans past posts to create a continuously graspable rail.	XXALADAWMNT2G	WT BZ BK
Corner Mount	Mount to the inside corner of a post to create a turn on a landing.	XXALADAICORNER2G	WT BZ BK
Post Return ("Candy Cane")	Allows installations to terminate back into the top and/or bottom post.	XXALADA180CCANE	WT BZ BK
5° Elbow	Use for wheelchair ramps; allows the 180° "Candy Cane" to be installed parallel to the ground. Match the angle of stairs to the angle of this elbow.	XXALADA05ELB	WT BZ BK
31° Elbow	Use with 180° "Candy Cane". Needed to make sure the termination is parallel to the ground. Match the angle of stairs to the angle of this elbow.	XXALADA31ELB	WT BZ BK
34° Elbow	Use with 180° "Candy Cane". Needed to make sure the termination is parallel to the ground. Match the angle of stairs to the angle of this elbow.	XXALADA34ELB	WT BZ BK
36° Elbow	Use with 180° "Candy Cane". Needed to make sure the termination is parallel to the ground. Match the angle of stairs to the angle of this elbow.	XXALADA36ELB	WT BZ BK
90° Inside/Outside Elbow	Use on turns inside stair landings or used in creative ways to create railing terminations.	XXALADA90ELB2G	WT BZ BK
ADA Adjustable Elbow	Use with 180 degree "Candy Cane" to ensure termination is parallel to the ground. Use in other unique ways to create railing terminations.	XXALADAADJELB	WT BZ BK
Straight 4" Internal Connector	Use where two hollow pieces come together. Collar is included to ensure a smooth transition between pieces.	XXALINTCONN	WT BZ BK
Inline Rail Termination Adapter	The inline bracket is used for straight-line terminations such as into a post or a wall.	XXALADAINLINE	WT BZ BK
Rail End Cap	Aluminum end cap used to cover up the hollow handrail at the end of termination.	XXALADACAP	WT BZ BK
Aluminum Collar 0	Use as needed to ensure all gaps are covered.	XXALADACLR	WT BZ BK

RAILING ENHANCEMENTS



Our ADA-compliant handrail system uses multiple components to create a continuously graspable handrail.

- 1 Hand Rail
- 2 Post Return (Candy Cane)
- **3** 36° Elbow
- **4** Wall Mount
- **5** Aluminum Collar
- 6 Wall Return 90°

GATES

COMPONENT	DIMENSIONS	ITEM #	COLORS
Gate Rail Kit - Square Balusters Includes 1 welded gate panel, 2 pre-punched 2" gate posts, (2) 2" gate post caps and 16 aluminum screws.	36" Rail Height, adjustable up to 48" wide opening Actual dimensions: 120 cm x 914 mm	XX36SQADJGATE	WT BZ BK
	42" Rail Height, adjustable up to 48" wide opening Actual dimensions: 120 cm x 106 cm	XX42SQADJGATE	
Gate Rail Kit - Round Balusters Includes 1 welded gate panel, 2 pre-punched 2" gate posts, (2) 2" gate post caps and 16 aluminum screws.	36" Rail Height, adjustable up to 48" wide opening Actual dimensions: 120 cm x 914 mm	XX36RDADJGATE	WT BZ BK
	42" Rail Height, adjustable up to 48" wide opening Actual dimensions: 120 cm x 106 cm	XX42RDADJGATE	
Hardware Pack Includes 2 glass-filled nylon hinges (stainless internals), 1 locking latch with keys, 18 aluminum screws and 10 wood screws.	Hardware Pack	BKGATEHW	вк

XX=COLOR PREFIX

WT Classic White BZ Bronze BK Charcoal Black

XX=COLOR PREFIX
WT Classic White BZ Bronze BK Charcoal Black

62



TREX® LIMITED WARRANTY

Trex Company, Inc. (hereinafter "Trex") warrants to the original purchaser ("Purchaser") that, for the period of time set forth in the following sentence, under normal use and service conditions, Trex® product (the "Product") shall be free from material defects in workmanship and materials, and shall not split, splinter, rot or suffer structural damage from termites or fungal decay. The term of such warranty shall be twenty-five (25) years from the date of original purchase for a residential application, and ten (10) years from the date of original purchase for a commercial application. If a defect occurs within the warranty period, Purchaser shall notify Trex in writing and, upon confirmation by an authorized Trex representative of the defect, Trex's sole responsibility shall be, at its option, to either replace the defective Product or refund the portion of the purchase price paid by Purchaser for such defective Product (not including the cost of its initial installation).

For purposes of this warranty, a "residential application" shall refer to an installation of the Product on an individual residence, and a "commercial application" shall refer to any installation of the Product other than on an individual residence.

Notwithstanding the foregoing, (a), the term of the warranty for the LED lights and housing for Trex DeckLighting™ shall be seven (7) years, the term of the warranty for the LED lights and housing for Trex LandscapeLighting™ shall be five (5) years, the term of the warranty for the dimmer, timer and transformer for both shall be three (3) years, and the term of the warranty for the motion controller for both shall be one (1) year, in each case provided that a Trex transformer is used (with no warranty on any components if a Trex transformer is not used), and any other parts or accessories shall not be warranted: (b) with respect to hardware for the Trex Surroundings® gate (gate frame, hinges and screws), the term of the warranty shall be five (5) years, (c) with respect to Trex Decorative Balusters, the term of the warranty covering the paint coating shall be ten (10) years, and shall be prorated in the following manner: 100% replacement for the first five (5) years; and 50% replacement for the next five (5) years, (d) the term of the warranty for Transcend Product used as outdoor cladding shall be twenty-five (25) years for both a residential application and a commercial application, and (e) this warranty shall not apply to Trex Elevations® steel deck framing, Trex Signature® aluminum railing and TrexTrim™ (which each have separate warranties).

TO THE FULLEST EXTENT PERMITTED UNDER THE LAW, THIS WARRANTY SHALL NOT COVER AND TREX SHALL NOT BE RESPONSIBLE FOR COSTS AND EXPENSES INCURRED WITH RESPECT TO THE REMOVAL OF DEFECTIVE PRODUCT OR THE INSTALLATION OF REPLACEMENT MATERIALS, INCLUDING BUT NOT LIMITED TO LABOR AND FREIGHT.

With respect to a residential application, this warranty may be transferred one (1) time, within the five (5) year period beginning from the date of original purchase by the Purchaser, to a subsequent buyer of the

property upon which the Product was originally installed. With respect to a commercial application, this warranty is freely transferable to subsequent buyers of the property upon which the Product was originally installed.

To make a claim under this limited warranty, Purchaser, or the transferee, shall send to Trex, within the warranty period referred to above, a description of the claimed defect and proof of purchase, to the following address:

Trex Company, Inc.
Customer Relations
160 Exeter Drive
Winchester, VA 22603-8605

Trex does not warrant against and is not responsible for any condition attributable to: (1) improper installation of Product and/or failure to abide by Trex's installation guidelines, including but not limited to improper gapping; (2) use of Product beyond normal use and service conditions, or in an application not recommended by Trex's guidelines and local building codes; (3) movement, distortion, collapse or settling of the ground or the supporting structure on which Product is installed; (4) any act of God (such as flooding, hurricane, earthquake, lightning, etc.), environmental condition (such as air pollution, mold, mildew, etc.), staining from foreign substances (such as dirt, grease, oil, etc.), or normal weathering (defined as exposure to sunlight, weather and atmosphere which will cause any colored surface to gradually fade, chalk, or accumulate dirt or stains); (5) variations or changes in color of Product; (6) improper handling, storage, abuse or neglect of Product by Purchaser, the transferee or third parties; or (7) ordinary wear and tear.

No person or entity is authorized by Trex to make and Trex shall not be bound by any statement or representation as to the quality or performance of Product other than as contained in this warranty. This warranty may not be altered or amended except in a written instrument signed by Trex and Purchaser.

TO THE FULLEST EXTENT PERMITTED UNDER THE LAW, UNDER NO CIRCUMSTANCES WILL TREX BE LIABLE FOR INCIDENTAL OR CONSEQUENTIAL DAMAGES, WHETHER SUCH DAMAGES ARE SOUGHT IN CONTRACT, IN TORT (INCLUDING BUT NOT LIMITED TO NEGLIGENCE AND STRICT LIABILITY) OR OTHERWISE, AND TREX'S LIABILITY FOR NON-PERSONAL INJURY CLAIMS WITH RESPECT TO DEFECTIVE PRODUCT SHALL IN NO EVENT EXCEED THE REPLACEMENT OF SUCH PRODUCT OR REFUND OF THE PURCHASE PRICE, AS DESCRIBED ABOVE.

Some States or Provinces do not allow the exclusion or limitation of incidental or consequential damages, so the above limitation or exclusion may not apply to you. This warranty gives you specific legal rights, and you may also have other rights that vary from State to State or Province to Province

Copyright © 2019 Trex Company, Inc.



TREX SIGNATURE® RAILING LIMITED WARRANTY

Trex Company, Inc. (hereinafter "Trex") warrants to the original purchaser ("Purchaser") that, under normal use and service conditions, Trex Signature® Railing (the "Product") shall, for a period of twenty-five (25) years from the date of original purchase, be free from material defects in workmanship and materials. If a defect occurs within the warranty period, Purchaser shall notify Trex in writing and, upon confirmation by an authorized Trex representative of the defect, Trex's sole responsibility shall be, at its option, to either replace the defective Product or refund the portion of the purchase price paid by Purchaser for such defective Product (not including the cost of its initial installation).

With respect to installations where the atmosphere is influenced by a body of salt water (or other contaminant conditions), failure to adhere to the cleaning guidelines available at www.trex.com will void this warranty with respect to any condition resulting from such failure.

TO THE FULLEST EXTENT PERMITTED UNDER THE LAW, THIS WARRANTY SHALL NOT COVER AND TREX SHALL NOT BE RESPONSIBLE FOR COSTS AND EXPENSES INCURRED WITH RESPECT TO THE REMOVAL OF DEFECTIVE PRODUCT OR THE INSTALLATION OF REPLACEMENT MATERIALS, INCLUDING BUT NOT LIMITED TO LABOR AND FREIGHT.

This warranty may be transferred one (1) time, within the five (5) year period beginning from the date of original purchase by the Purchaser, to a subsequent buyer of the property upon which the Product was originally installed.

To make a claim under this limited warranty, Purchaser, or the transferee, shall send to Trex, within the warranty period referred to above, a description of the claimed defect and proof of purchase, to the following address:

Trex Company, Inc.
Customer Relations
160 Exeter Drive
Winchester, VA 22603-8605

Trex does not warrant against and is not responsible for any condition attributable to: (1) improper installation of the Product; (2) use of the Product beyond normal use and service conditions, or in an application not recommended by Trex's guidelines and local building codes; (3) movement, distortion, collapse or settling of the ground or the supporting structure on which the Product is installed; (4) damages attributable to fire, violent storms, earthquake or other Acts of God, accidents, vandalism, or other casualties, impact of objects, or exposure to atmospheric pollutants or conditions other than natural weather processes, (5) improper handling, storage, abuse or neglect of the Product by Purchaser, the transferee or third parties; or (6) ordinary wear and tear.

No person or entity is authorized by Trex to make and Trex shall not be bound by any statement or representation as to the quality or performance of Trex products other than as contained in this warranty. This warranty may not be altered or amended except in a written instrument signed by Trex and Purchaser.

TO THE FULLEST EXTENT PERMITTED UNDER THE LAW, UNDER NO CIRCUMSTANCES WILL TREX BE LIABLE FOR INCIDENTAL OR CONSEQUENTIAL DAMAGES, WHETHER SUCH DAMAGES ARE SOUGHT IN CONTRACT, IN TORT (INCLUDING BUT NOT LIMITED TO NEGLIGENCE AND STRICT LIABILITY) OR OTHERWISE, AND TREX'S LIABILITY FOR NON-PERSONAL INJURY CLAIMS WITH RESPECT TO DEFECTIVE PRODUCTS SHALL IN NO EVENT EXCEED THE REPLACEMENT OF SUCH PRODUCTS OR REFUND OF THE PURCHASE PRICE, AS DESCRIBED ABOVE.

Some States or Provinces do not allow the exclusion or limitation of incidental or consequential damages, so the above limitation or exclusion may not apply to you. This warranty gives you specific legal rights, and you may also have other rights that vary from State to State or Province to Province.

Copyright © 2020 Trex Company, Inc.

 \mathbf{c}

Ready to build?

GET STARTED WITH OUR HELPFUL TOOLS



NEED INSTALLATION INSTRUCTIONS?

Download them at trex.com/literature



NEED SPARE OR REPLACEMENT PARTS?

Order them at **shop.trex.com**



NEED ANSWERS OR GUIDANCE?

Call our Customer Experience Center at 1-800-BUY-TREX



NEED A TREXPRO® BUILDER?

Find a local, pre-approved contractor at trex.com/findapro



NEED A TREX DEALER?

Find nearby retailers at trex.com/locations



NEW

Universal Fastener Installation Tool

Install a screw-free deck more easily and with more accuracy, all in half the time. Now available at **shop.trex.com**



Share your build

For a chance to be featured in our Instagram feed, share your photos with **#trexrailing** and tag **@TrexCompany**







Engineering What's Next in Outdoor Living®

DECKING | RAILING | LIGHTING | FASCIA KITCHENS | FURNITURE | PERGOLA | DRAINAGE

Visit trex.com or call 1-800-BUY-TREX

FIND US ON











© 2021 Trex Company, Inc. All rights reserved. Trex®, the Trex logo, Trex Signature®, Trex Transcend®, Trex Select®, Trex® OutdoorLighting™, Trex LightHub® and Trex Pro® are either federally registered trademarks, trademarks or trade dress of Trex Company, Inc., Winchester, Virginia or its licensees.